# IPC-610-L/IPC-611

## 4U 15-Slot Rackmount Chassis with Front-Accessible Fan



#### **Features**

- Supports an ATX motherboard or a backplane with up to 15 slots
- Shock-resistant disk drive bay design holds up to three 5.25" and one 3.5" disk drives
- Special hold-down clamp design with rubber cushions protects the cards from shocks and vibrations
- Power and HDD activity notification improves system availability
- Front-accessible air filter for easy system maintenance
- Lockable front door prevents unauthorized access
- Flexible mechanical design supports both 300 W single PS/2 and redundant ATX power supply


C E FCC ROHS


## **Specifications**

		Front-accessible Front-accessible			
Drive Bay	3.5"	1			
	5.25"	3			
Cooling	Fan	1 (12 cm / 85 CFM)	1 (12 cm / 85 CFM)		
	Air Filter	Yes			
Miscellaneous	LED Indicators	Power and HDD activity	Power and HDD activity		
	Control	Power switch and system reset button	Power switch and system reset button		
	Rear Panel		Backplane version: One 9-pin D-Sub opening Motherboard version: Five 9-pin D-Sub & one 68-pin SCSI openings		
Environment		Operating	Non-Operating		
	Temperature	0 ~ 40° C (32 ~ 104° F)	-20 ~ 60° C (-4 ~ 140° F)		
	Humidity	10 ~ 85 % @ 40° C, non-condensing	10 ~ 95 % @ 40° C, non-condensing		
	Vibration (5 ~ 500 Hz)	1 Grms	2 G		
	Shock	10 G (with 11 ms duration, 1/2 sine wave)	30 G		
Physical Characteristics	Color / Logo	IPC-610-L: Beige / Advantech Logo; IPC-611:	IPC-610-L: Beige / Advantech Logo; IPC-611: Black / No Logo		
	Dimensions (W x H x D)	482 x 177 x 480 mm (19" x 7" x 18.9")	482 x 177 x 480 mm (19" x 7" x 18.9")		
	Weight	14.5 kg (31.9 lb) / 14.2 kg (31.2 lb)	14.5 kg (31.9 lb) / 14.2 kg (31.2 lb)		

#### **Front View**

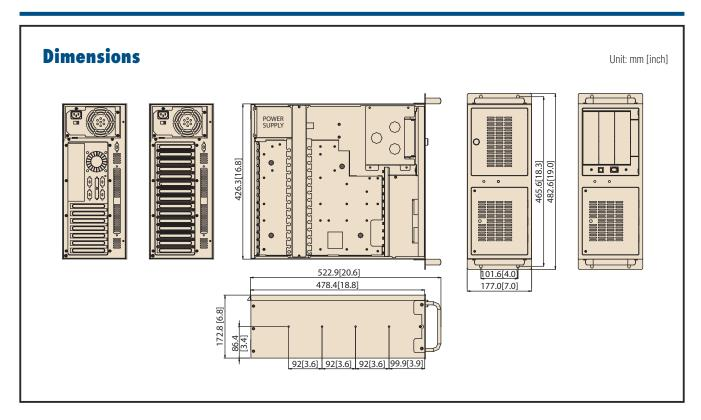
#### IPC-610-L





#### IPC-611





## **Ordering Information**

Part Number	Power Supply		
Backplane Version			
IPC-610BP-00LBE	Without power supply, with ATX/AT switch		
IPC-611BP-00XBE	Without power supply, with ATX switch		
Motherboard Version			
IPC-610MB-00LBE	Without power supply, with ATX switch		
IPC-611MB-00XBE	Without power supply, with ATX switch		

## IDT-3120E

**Part Number** 

**Optional Accessories** 

Description

3.5" SAS/SATA HDD trays

2130006149S000 Fan filter 127 x 127 x 5 mm 2130004802S000 Door filter 142 x 97 x 5 mm Mobile rack for converting a 3.5" drive bay to dual 2.5" SATA Mobile rack for converting dual 5.25" drive bays to three IDT-5230E

## **Power Supply Options**

(For detailed power supply specs, please refer to Chapter 6)

Part Number	Specifications	
rait Nullibei	Watts	Input
PS-250ATX-ZE (ATX, PFC)	250 W	AC 115/230 V (selectable)
PS8-300ATX-ZBE (ATX, PFC)	300 W	AC 100 ~ 240 V (full-range)
RPS-300ATX-ZE (ATX, PFC) (1+1 redundant)	300 W	AC 100~240 V (full-range)